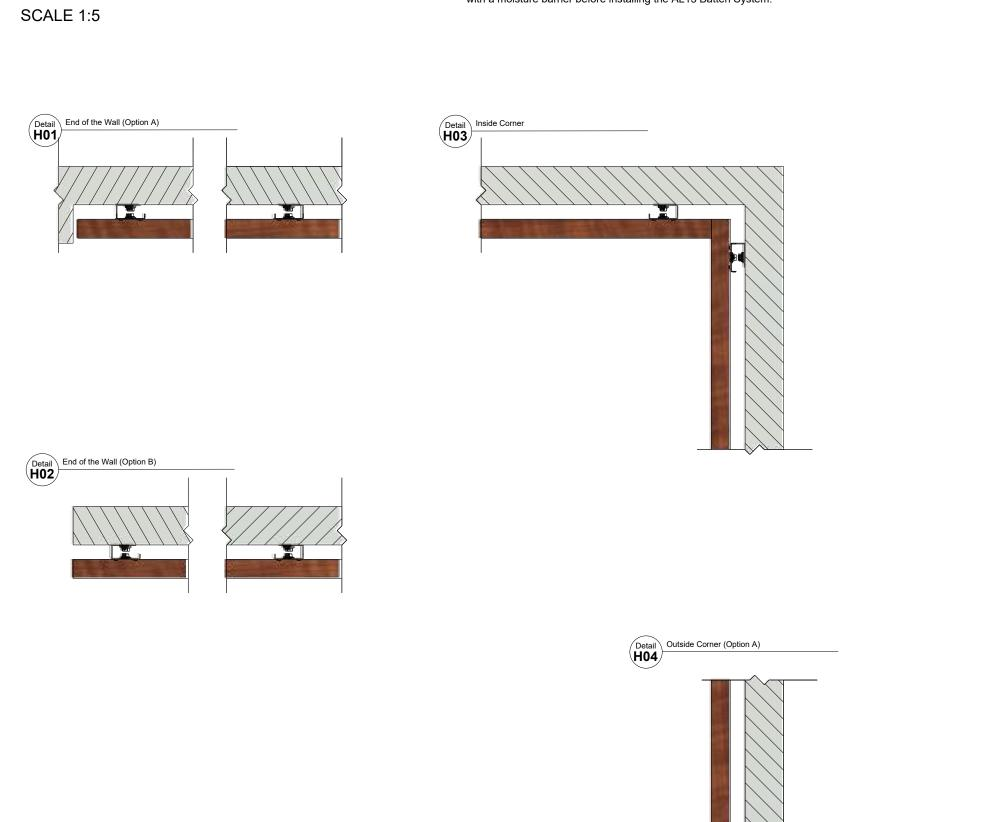
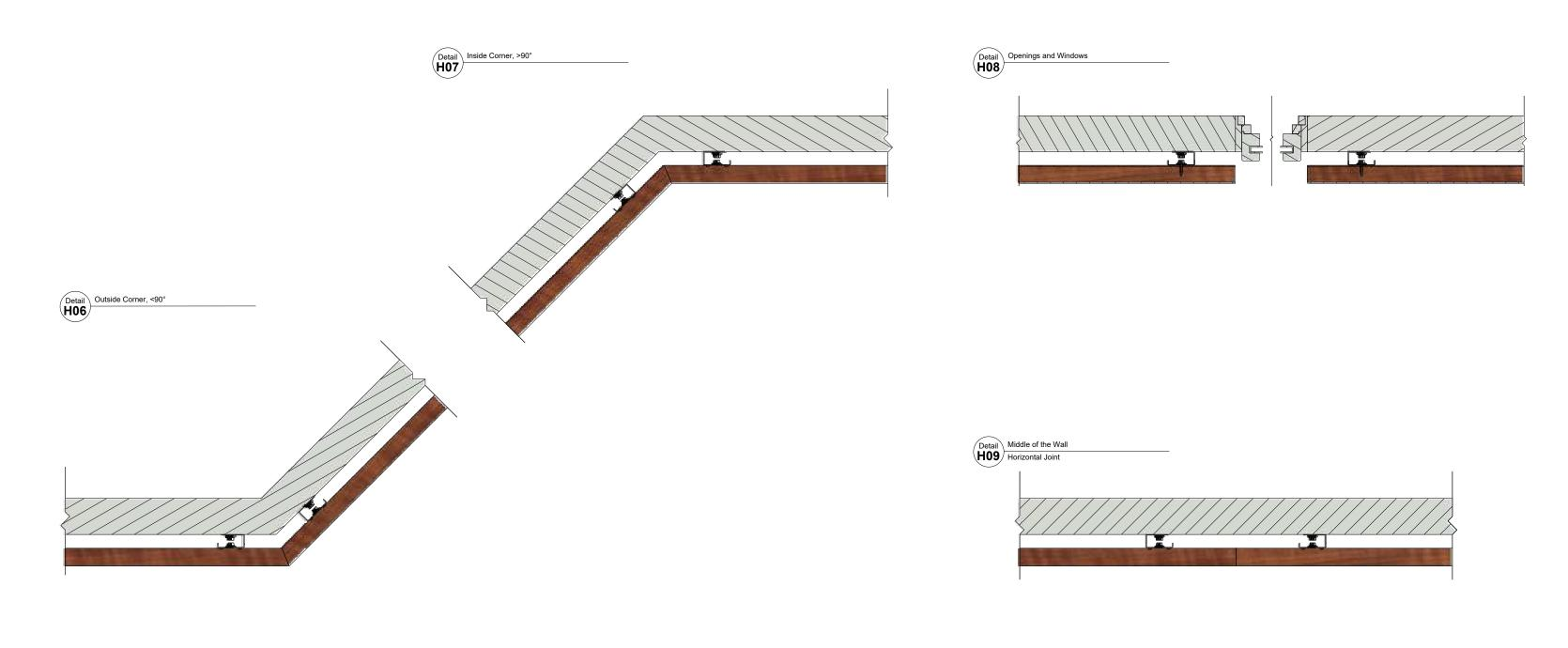
WALL DETAILS INDEX: HORIZONTAL SECTIONS

HORIZONTAL BATTEN INSTALLATION

*For external wall applications, ensure the wall is adequately protected with a moisture barrier before installing the AL13 Batten System.



Detail Outside Corner (Option B)



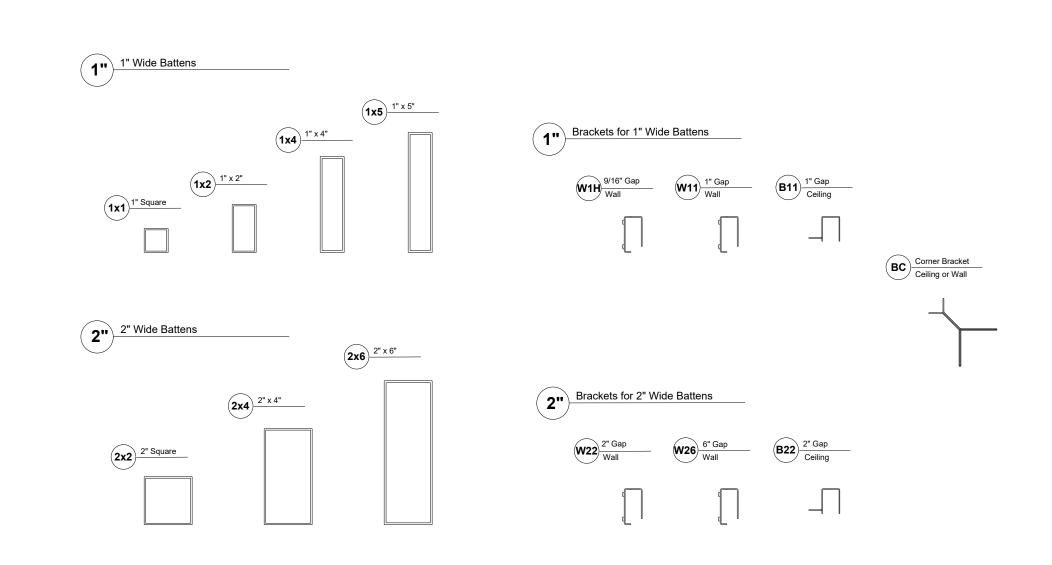
WALL DETAILS INDEX: VERTICAL SECTIONS


SCALE 1:5

HORIZONTAL BATTEN INSTALLATION *For external wall applications, ensure the wall is adequately protected with a moisture barrier before installing the AL13 Batten System.

BATTEN SECTIONS AND BRACKETS

Batten width matches the appropriate bracket, available with different gaps between battens. Note OC Spacing between battens is the Gap + Batten Width.

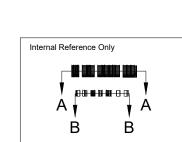




1278 Cliveden Ave

Tel: +1-604-428-2513 Mail: info@al13.com URL: al13.com

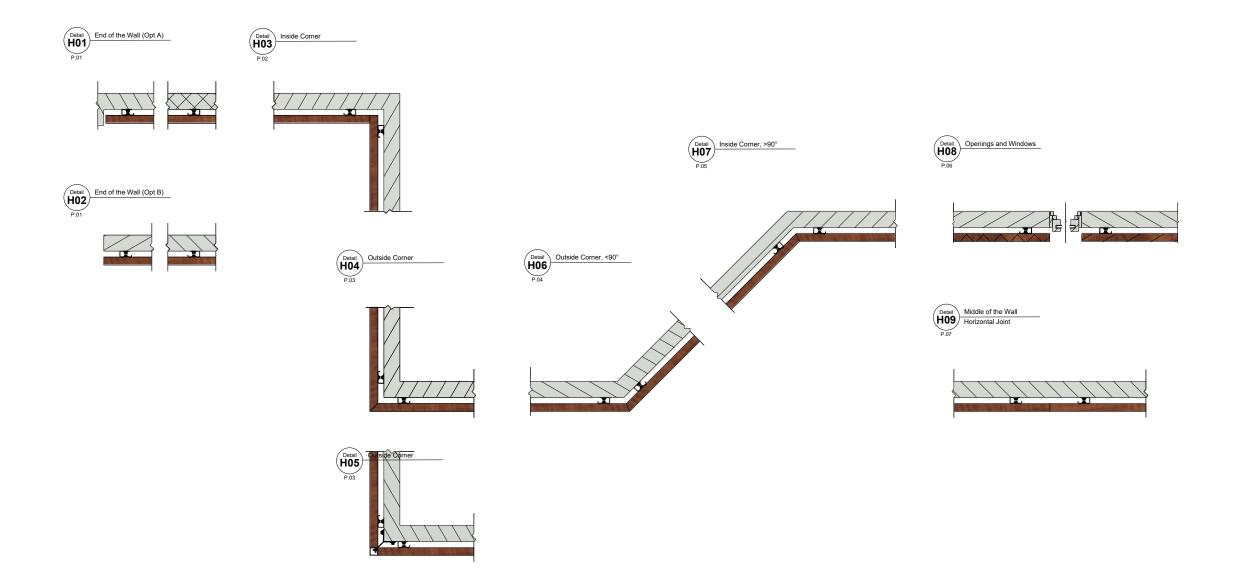
Delta, BC V3M 6G4 Canada



WALL DETAILS INDEX: HORIZONTAL SECTIONS

HORIZONTAL BATTEN INSTALLATION

*For external wall applications, ensure the wall is adequately protected with a moisture barrier before installing the AL13 Batten System.





1278 Cliveden Avenue Delta, BC V3M 6G4 Canada

Tel: +1-604-428-2513 Mail: info@al13.com URL: al13.com

NOTE:

The contractor / builder must verify all dimensions on the job and report any discrepancy to the designer before proceeding with the work. All drawings and specifications are instruments of service and the copyright property of the designer and must be returned upon request.

> AL13® Batten System Details

Batten System Horizontal Installation

DESCRIPTION

Generic Details **Horizontal Sections**

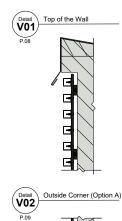
1:12

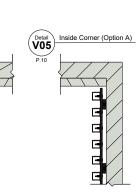
DEC 2022

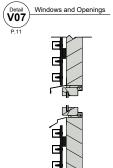
WALL DETAILS INDEX: VERTICAL SECTIONS

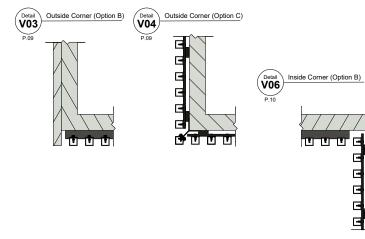
HORIZONTAL BATTEN INSTALLATION

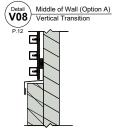
*For external wall applications, ensure the wall is adequately protected with a moisture barrier before installing the AL13 Batten System.




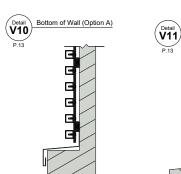














1278 Cliveden Avenue Delta, BC V3M 6G4 Canada

Tel: +1-604-428-2513 Mail: info@al13.com URL: al13.com

NOTE:

The contractor / builder must verify all dimensions on the job and report any discrepancy to the designer before proceeding with the work. All drawings and specifications are instruments of service and the copyright property of the designer and must be returned upon request.

AL13® Batten System Details

Batten System Horizontal Installation

DESCRIPTION

Generic Details Vertical Sections

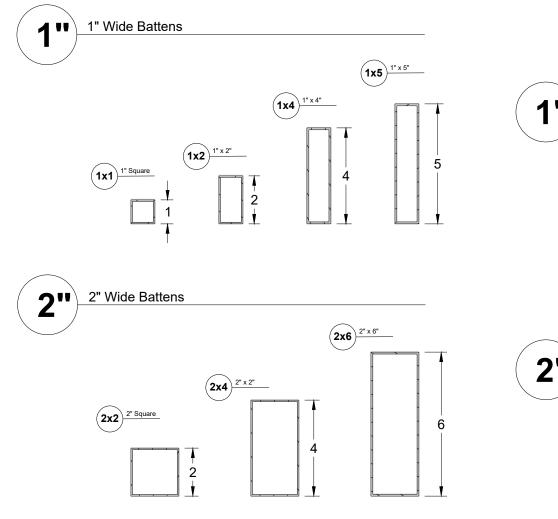
1:12 REF

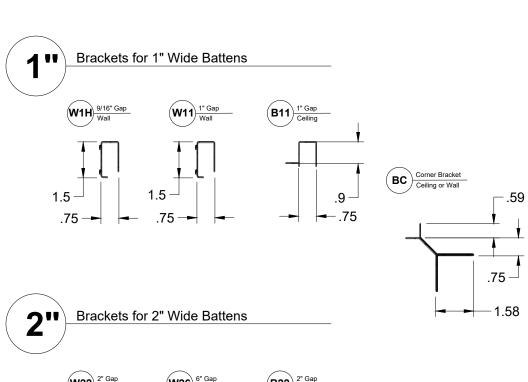
VERSION
DEC 2022

_A

BATTEN SECTIONS AND BRACKETS

Batten width matches the appropriate bracket, available with different gaps between battens. Note OC Spacing between battens is the Gap + Batten Width.







1278 Cliveden Avenue Delta, BC V3M 6G4 Canada

Tel: +1-604-428-2513 Mail: info@al13.com URL: al13.com

NOTE:

The contractor / builder must verify all dimensions on the job and report any discrepancy to the designer before proceeding with the work. All drawings and specifications are instruments of service and the copyright property of the designer and must be returned upon request.

AL13® Batten System Details

Batten System Horizontal Installation

DESCRIPTION

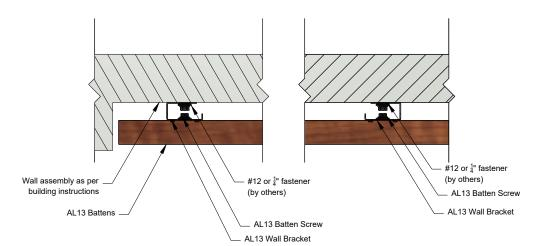
BATTEN SECTIONS WALL BRACKETS CEILING BRACKETS

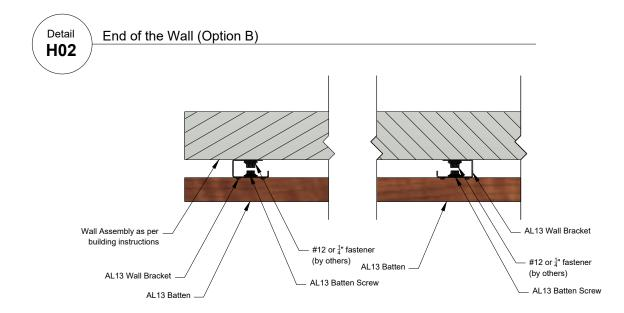
1:4 REF A C

DEC 2022

Detail H01

End of the Wall (Option A)







1278 Cliveden Avenue Delta, BC V3M 6G4 Canada

Tel: +1-604-428-2513 Mail: info@al13.com URL: al13.com

NOTE:

The contractor / builder must verify all dimensions on the job and report any discrepancy to the designer before proceeding with the work. All drawings and specifications are instruments of service and the copyright property of the designer and must be returned upon request.

> AL13® Batten System Details

Batten System Horizontal Installation

DESCRIPTION

GENERIC DETAIL HORIZONTAL SECTION

END OF THE WALL

SCALE

DEC 2022



Tel: +1-604-428-2513 Mail: info@al13.com URL: al13.com

NOTE:

The contractor / builder must verify all dimensions on the job and report any discrepancy to the designer before proceeding with the work. All drawings and specifications are instruments of service and the copyright property of the designer and must be returned upon request.

AL13® Batten System Details

Batten System Horizontal Installation

DESCRIPTION

GENERIC DETAIL HORIZONTAL SECTION

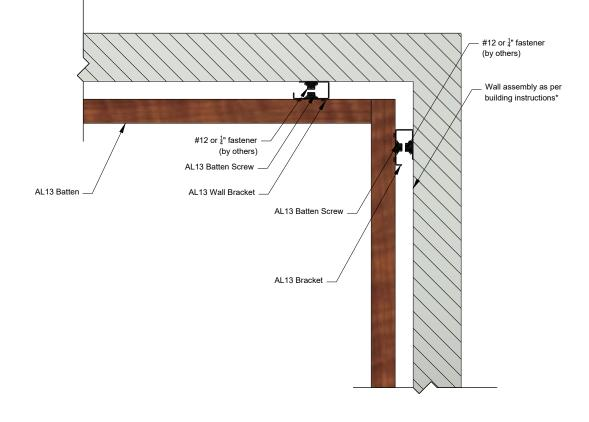
INSIDE CORNER

SCALE

1:4

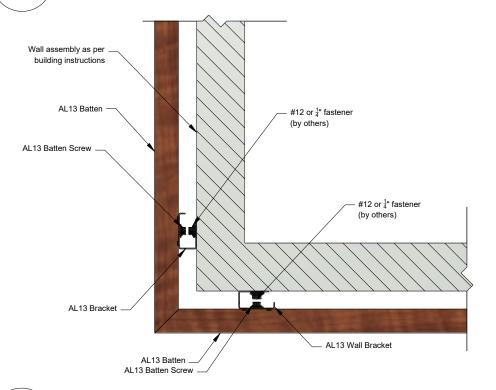
DEC 2022

-A -A



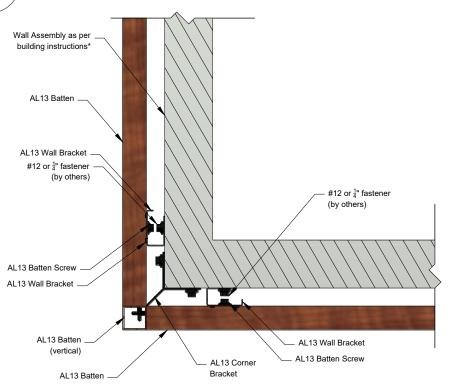
Detail **H04**

Outside Corner (Option A)



Detail H05

Outside Corner (Option B)





1278 Cliveden Avenue Delta, BC V3M 6G4 Canada

Tel: +1-604-428-2513 Mail: info@al13.com URL: al13.com

NOTE:

The contractor / builder must verify all dimensions on the job and report any discrepancy to the designer before proceeding with the work. All drawings and specifications are instruments of service and the copyright property of the designer and must be returned upon request.

AL13® Batten System Details

Batten System Horizontal Installation

DESCRIPTION

GENERIC DETAIL HORIZONTAL SECTION

OUTSIDE CORNER

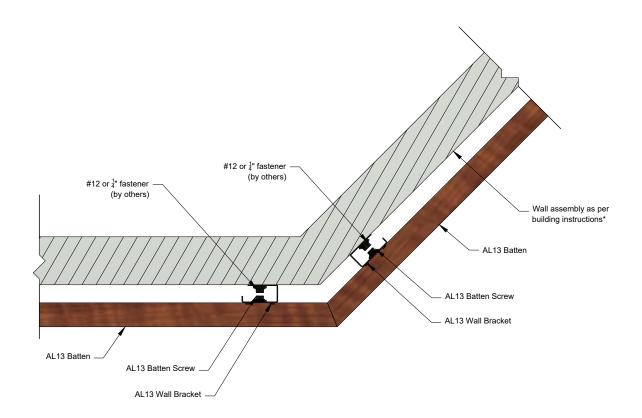
SCALE

1:4

DEC 2022

—

Outside Corner, <90°





1278 Cliveden Avenue Delta, BC V3M 6G4 Canada

Tel: +1-604-428-2513 Mail: info@al13.com URL: al13.com

NOTE:

The contractor / builder must verify all dimensions on the job and report any discrepancy to the designer before proceeding with the work. All drawings and specifications are instruments of service and the copyright property of the designer and must be returned upon request.

> AL13® Batten System Details

Batten System Horizontal Installation

DESCRIPTION

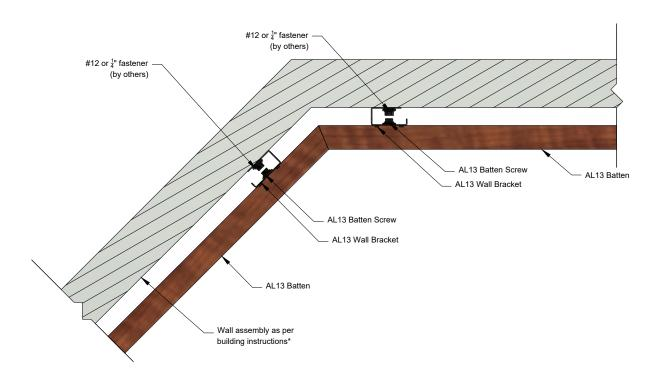
GENERIC DETAIL HORIZONTAL SECTION

OUTSIDE CORNER <90°

SCALE

1:4

DEC 2022





Tel: +1-604-428-2513 Mail: info@al13.com URL: al13.com

NOTE:

The contractor / builder must verify all dimensions on the job and report any discrepancy to the designer before proceeding with the work. All drawings and specifications are instruments of service and the copyright property of the designer and must be returned upon request.

AL13® Batten System Details

Batten System Horizontal Installation

DESCRIPTION

GENERIC DETAIL HORIZONTAL SECTION

INSIDE CORNER >90°

SCALE

1:4

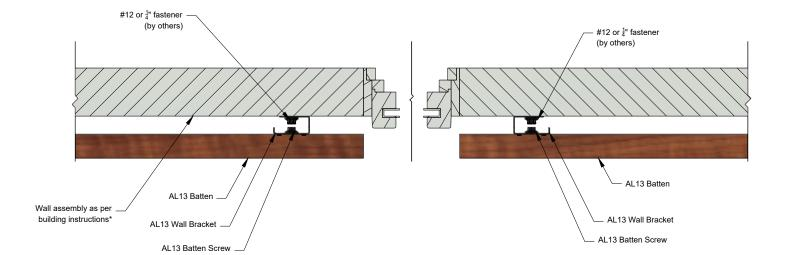
DEC 2022

-A

PAGE#

■A A

Openings and Windows





1278 Cliveden Avenue Delta, BC V3M 6G4 Canada

Tel: +1-604-428-2513 Mail: info@al13.com URL: al13.com

NOTE:

The contractor / builder must verify all dimensions on the job and report any discrepancy to the designer before proceeding with the work. All drawings and specifications are instruments of service and the copyright property of the designer and must be returned upon request.

AL13® Batten System Details

Batten System Horizontal Installation

DESCRIPTION

GENERIC DETAIL HORIZONTAL SECTION

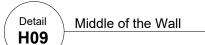
OPENINGS AND WINDOWS

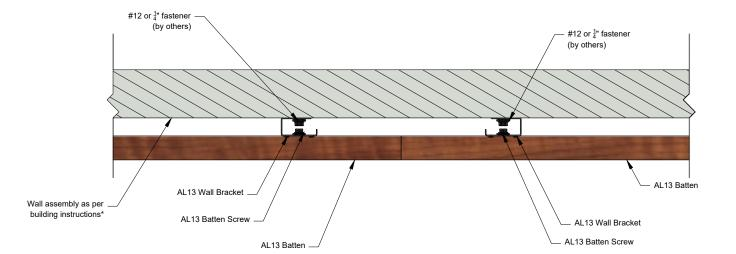
SCALE

■A A PAGE#

06

1:4







Tel: +1-604-428-2513 Mail: info@al13.com URL: al13.com

NOTE:

The contractor / builder must verify all dimensions on the job and report any discrepancy to the designer before proceeding with the work. All drawings and specifications are instruments of service and the copyright property of the designer and must be returned upon request.

AL13® Batten System Details

Batten System Horizontal Installation

DESCRIPTION

GENERIC DETAIL HORIZONTAL SECTION

MIDDLE OF THE WALL

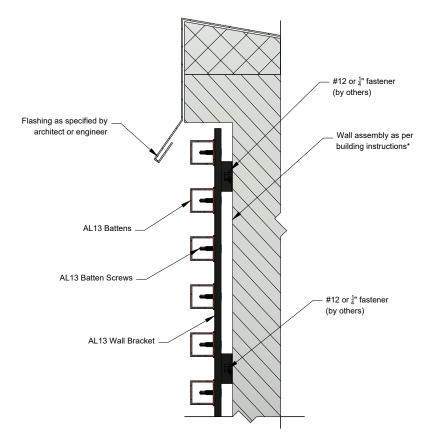
SCALE

A

PAGE#

06

1:4





Tel: +1-604-428-2513 Mail: info@al13.com URL: al13.com

NOTE:

The contractor / builder must verify all dimensions on the job and report any discrepancy to the designer before proceeding with the work. All drawings and specifications are instruments of service and the copyright property of the designer and must be returned upon request.

AL13® Batten System Details

Batten System Horizontal Installation

DESCRIPTION

GENERIC DETAIL VERTICAL SECTION

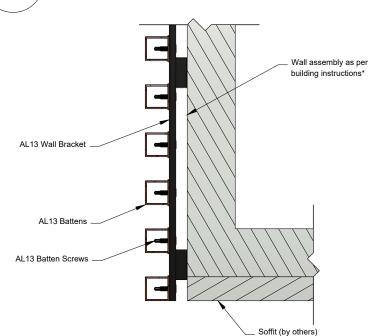
TOP OF THE WALL

DEC 2022

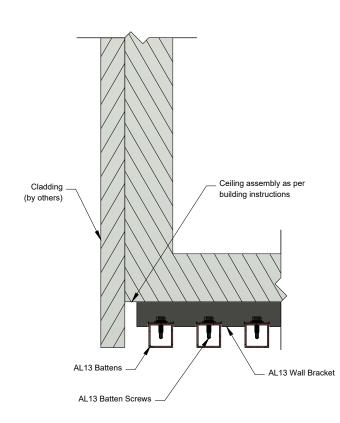
SCALE

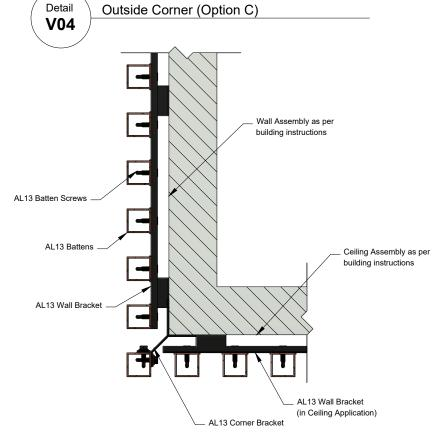
80

Outside Corner (Option A)



Outside Corner (Option B)





AL13 architectural systems.

1278 Cliveden Avenue Delta, BC V3M 6G4 Canada

Tel: +1-604-428-2513 Mail: info@al13.com URL: al13.com

NOTE:

The contractor / builder must verify all dimensions on the job and report any discrepancy to the designer before proceeding with the work. All drawings and specifications are instruments of service and the copyright property of the designer and must be returned upon request.

AL13® Batten System Details

Batten System Horizontal Installation

DESCRIPTION

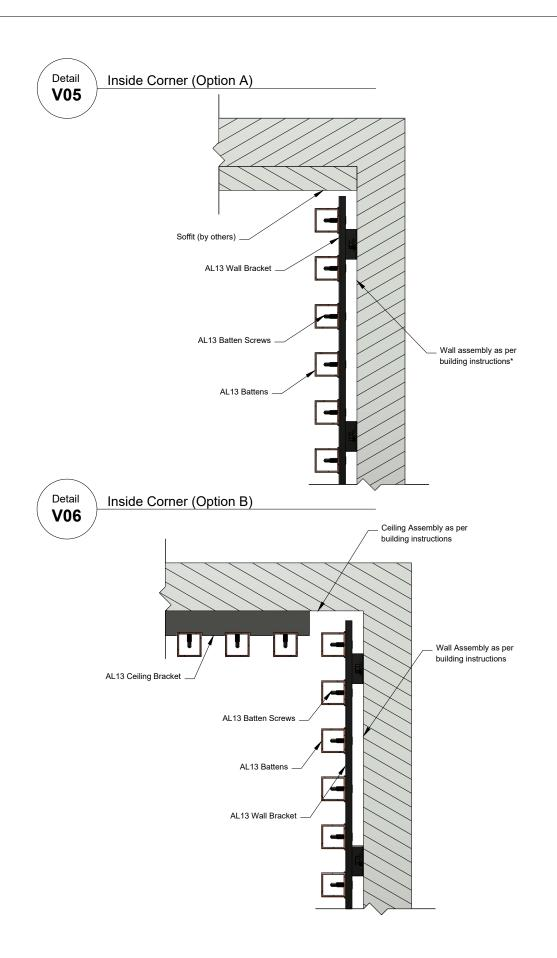
GENERIC DETAIL VERTICAL SECTION

OUTSIDE CORNER

1:4

A A PAGE#

*For external wall applications, ensure the wall is adequately protected with a moisture barrier before installing the AL13 Batten System.





Tel: +1-604-428-2513 Mail: info@al13.com URL: al13.com

NOTE:

The contractor / builder must verify all dimensions on the job and report any discrepancy to the designer before proceeding with the work. All drawings and specifications are instruments of service and the copyright property of the designer and must be returned upon request.

> AL13® Batten System Details

Batten System Horizontal Installation

DESCRIPTION

GENERIC DETAIL **VERTICAL SECTION**

INSIDE CORNER

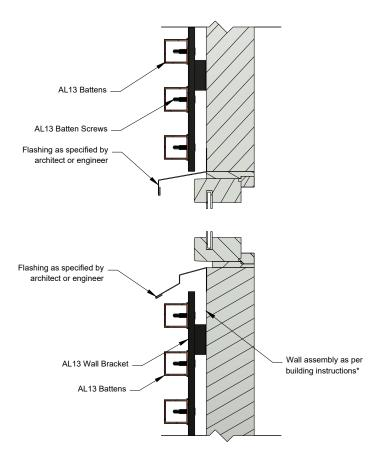
SCALE 1:4

B B

PAGE#

DEC 2022

Windows and Openings





1278 Cliveden Avenue Delta, BC V3M 6G4 Canada

Tel: +1-604-428-2513 Mail: info@al13.com URL: al13.com

NOTE:

The contractor / builder must verify all dimensions on the job and report any discrepancy to the designer before proceeding with the work. All drawings and specifications are instruments of service and the copyright property of the designer and must be returned upon request.

AL13® Batten System Details

Batten System Horizontal Installation

DESCRIPTION

GENERIC DETAIL VERTICAL SECTION

WINDOWS AND OPENINGS

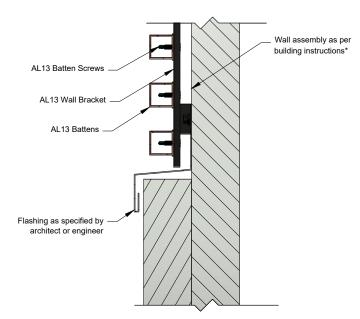
PAGE#

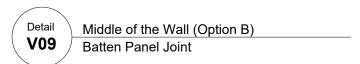
►A ►A

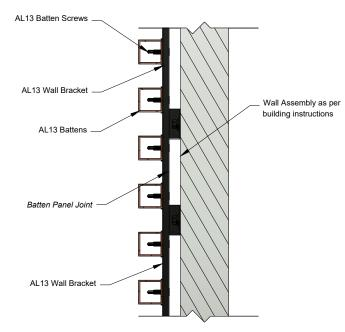
SCALE



Middle of the Wall (Option A)









1278 Cliveden Avenue Delta, BC V3M 6G4 Canada

Tel: +1-604-428-2513 Mail: info@al13.com URL: al13.com

NOTE:

The contractor / builder must verify all dimensions on the job and report any discrepancy to the designer before proceeding with the work. All drawings and specifications are instruments of service and the copyright property of the designer and must be returned upon request.

AL13® Batten System Details

Batten System Horizontal Installation

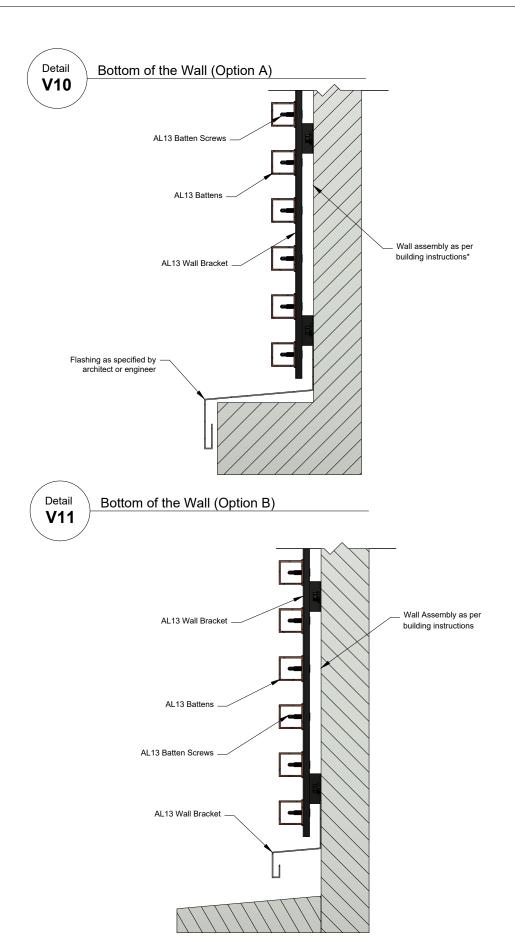
DESCRIPTION

GENERIC DETAIL VERTICAL SECTION

MIDDLE OF THE WALL

1:4 REF

DEC 2022



*For external wall applications, ensure the wall is adequately protected with a moisture barrier before installing the AL13 Batten System.



1278 Cliveden Avenue Delta, BC V3M 6G4 Canada

Tel: +1-604-428-2513 Mail: info@al13.com URL: al13.com

NOTE:

The contractor / builder must verify all dimensions on the job and report any discrepancy to the designer before proceeding with the work. All drawings and specifications are instruments of service and the copyright property of the designer and must be returned upon request.

> AL13® Batten System Details

Batten System Horizontal Installation

DESCRIPTION

GENERIC DETAIL VERTICAL SECTION

MIDDLE OF THE WALL

SCALE 1:4

_-B DEC 2022

