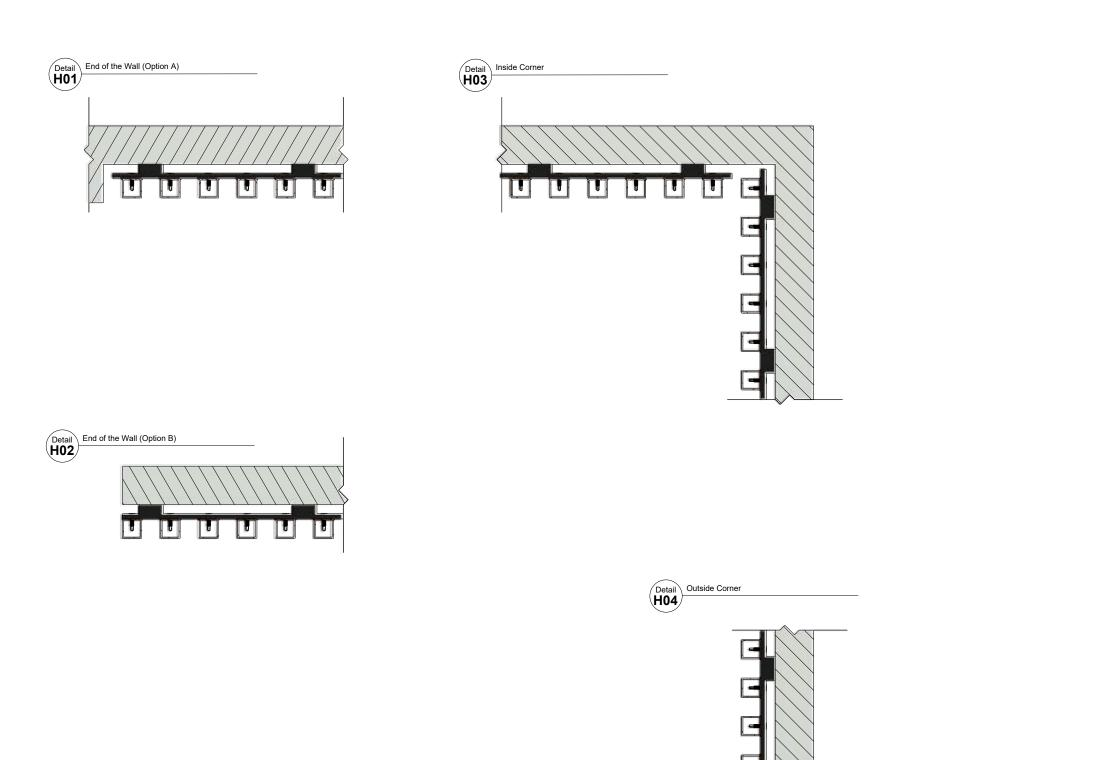
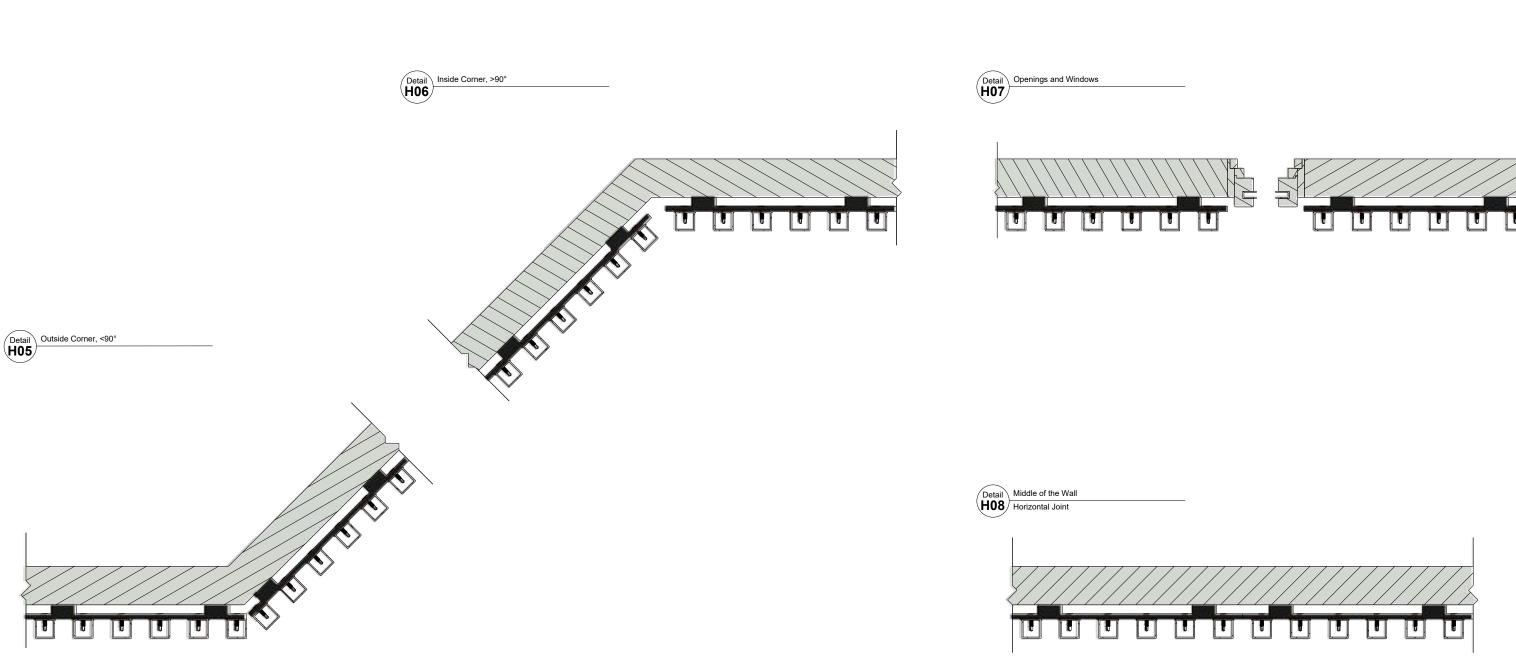
WALL DETAILS INDEX: HORIZONTAL SECTIONS

VERTICAL BATTEN INSTALLATION SCALE 1:5

*For external wall applications, ensure the wall is adequately protected with a moisture barrier before installing the AL13 Batten System.





WALL DETAILS INDEX: VERTICAL SECTIONS

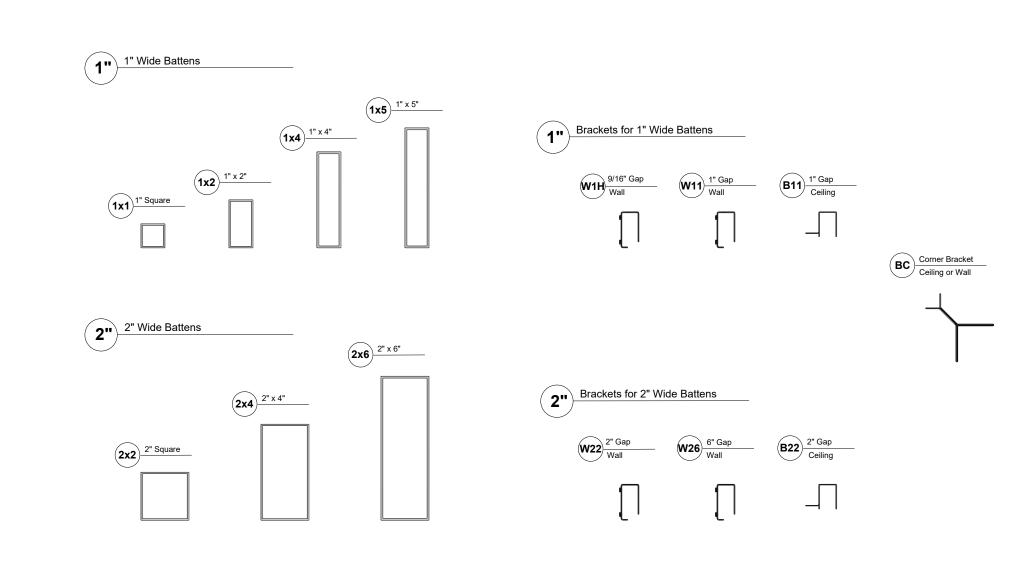
VERTICAL BATTEN INSTALLATION

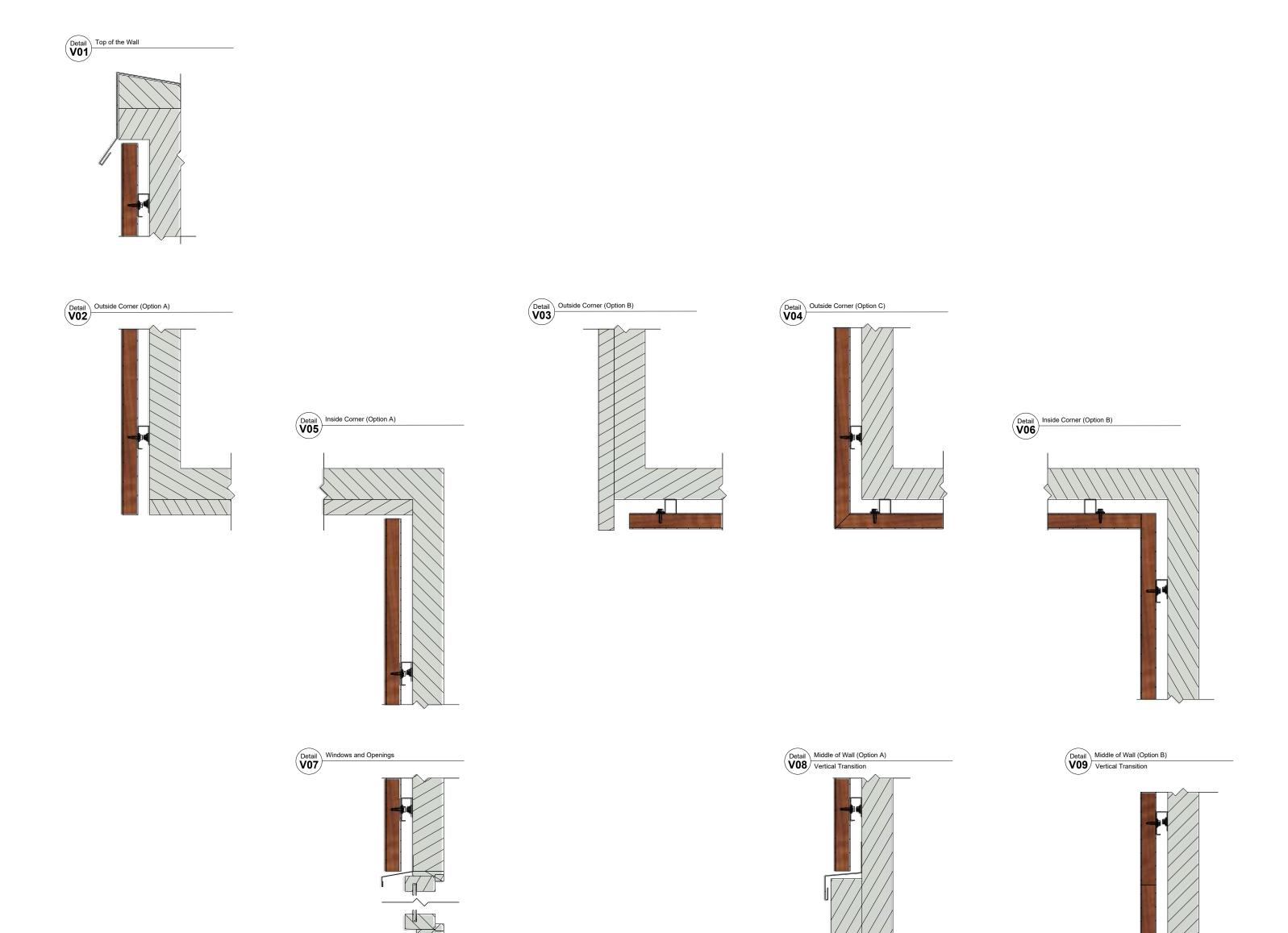
*For external wall applications, ensure the wall is adequately protected with a moisture barrier before installing the AL13 Batten System.

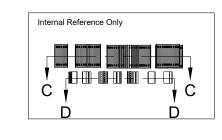
SCALE 1:5

BATTEN SECTIONS AND BRACKETS

Batten width matches the appropriate bracket, available with different gaps between battens. Note OC Spacing between battens is the Gap + Batten Width. SCALE 1:4











V3M 6G4 Canada

Tel: +1-604-428-2513 Mail: info@al13.com
URL: al13.com

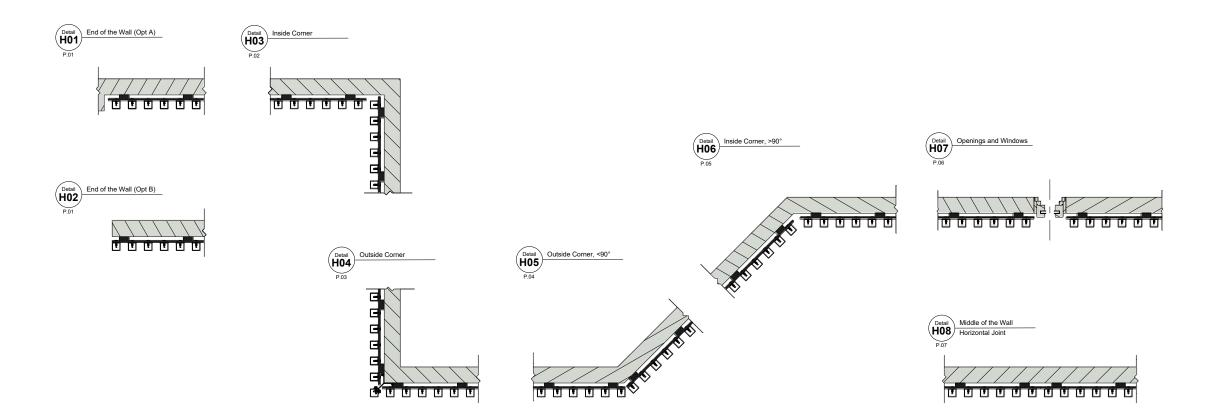




WALL DETAILS INDEX: HORIZONTAL SECTIONS

VERTICAL BATTEN INSTALLATION

*For external wall applications, ensure the wall is adequately protected with a moisture barrier before installing the AL13 Batten System.





1278 Cliveden Avenue Delta, BC V3M 6G4 Canada

Tel: +1-604-428-2513 Mail: info@al13.com URL: al13.com

NOTE:

The contractor / builder must verify all dimensions on the job and report any discrepancy to the designer before proceeding with the work. All drawings and specifications are instruments of service and the copyright property of the designer and must be returned upon request.

AL13® Batten System Details

Batten System Vertical Installation

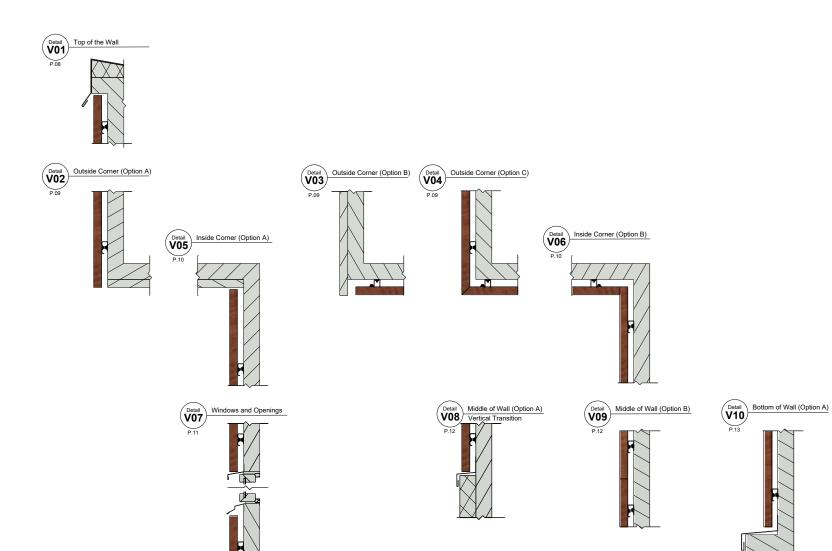
DESCRIPTION

Generic Details Horizontal Sections

1:50
VERSION
DEC 2022

WALL DETAILS INDEX: VERTICAL SECTIONS

VERTICAL BATTEN INSTALLATION *For external wall applications, ensure the wall is adequately protected with a moisture barrier before installing the AL13 Batten System.





1278 Cliveden Avenue Delta, BC V3M 6G4 Canada

Tel: +1-604-428-2513 Mail: info@al13.com URL: al13.com

NOTE:

The contractor / builder must verify all dimensions on the job and report any discrepancy to the designer before proceeding with the work. All drawings and specifications are instruments of service and the copyright property of the designer and must be returned upon request.

> AL13® Batten System Details

Batten System Vertical Installation

DESCRIPTION

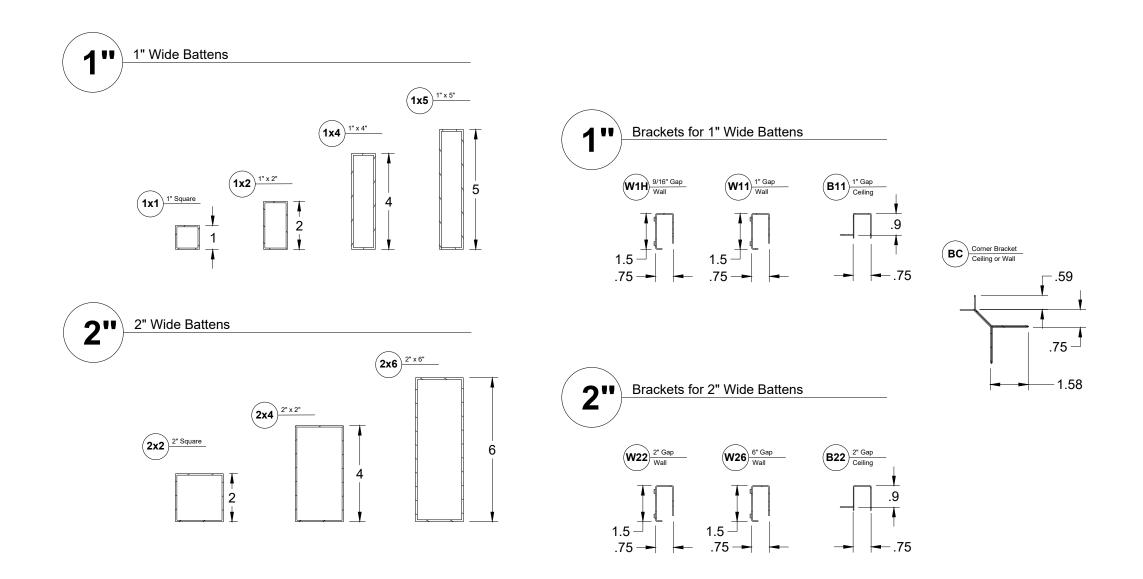
Detail | Bottom of Wall (Option B)

Generic Details **Vertical Sections**

DEC 2022

BATTEN SECTIONS AND BRACKETS

Batten width matches the appropriate bracket, available with different gaps between battens. Note OC Spacing between battens is the Gap + Batten Width.





1278 Cliveden Avenue Delta, BC V3M 6G4 Canada

Tel: +1-604-428-2513 Mail: info@al13.com URL: al13.com

NOTE:

The contractor / builder must verify all dimensions on the job and report any discrepancy to the designer before proceeding with the work. All drawings and specifications are instruments of service and the copyright property of the designer and must be returned upon request.

AL13® Batten System Details

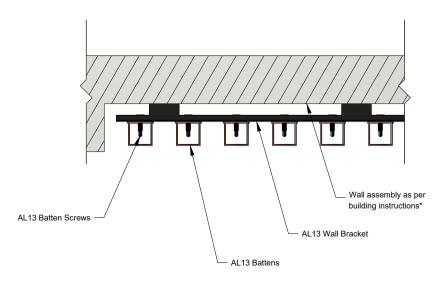
Batten System Vertical Installation

DESCRIPTION

Battens Sections Wall Brackets Ceiling Brackets

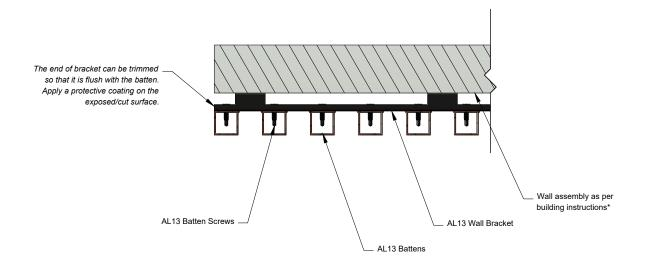
SCALE	REF	PAGE#
1:50	├ A	C
VERSION		
DEC 2022	└~ A	

End of the Wall (Option A)



Detail H02

End of the Wall (Option B)



*For external wall applications, ensure the wall is adequately protected with a moisture barrier before installing the AL13 Batten System.



1278 Cliveden Avenue Delta, BC V3M 6G4 Canada

Tel: +1-604-428-2513 Mail: info@al13.com URL: al13.com

NOTE:

The contractor / builder must verify all dimensions on the job and report any discrepancy to the designer before proceeding with the work. All drawings and specifications are instruments of service and the copyright property of the designer and must be returned upon request.

AL13® Batten System Details

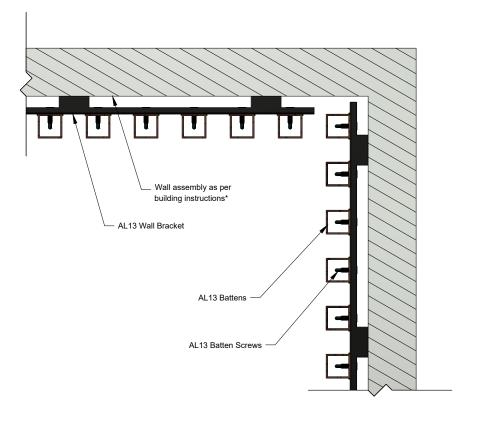
Batten System Vertical Installation

DESCRIPTION

GENERIC DETAIL HORIZONTAL SECTION

END OF THE WALL Option A

1:50
VERSION
DEC 2022





1278 Cliveden Avenue Delta, BC V3M 6G4 Canada

Tel: +1-604-428-2513 Mail: info@al13.com URL: al13.com

NOTE:

The contractor / builder must verify all dimensions on the job and report any discrepancy to the designer before proceeding with the work. All drawings and specifications are instruments of service and the copyright property of the designer and must be returned upon request.

AL13® Batten System Details

Batten System Vertical Installation

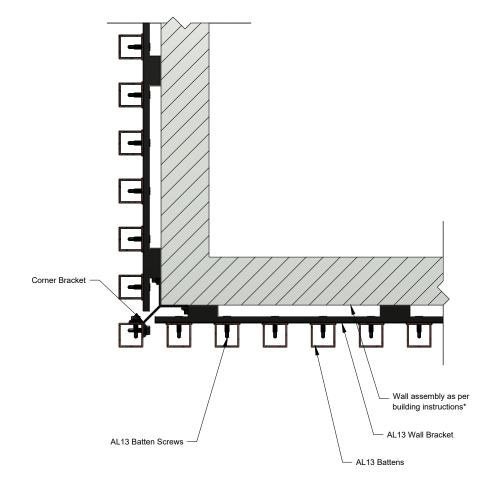
DESCRIPTION

GENERIC DETAIL HORIZONTAL SECTION

INSIDE CORNER



Outside Corner





Delta, BC V3M 6G4
Canada

Tel: +1-604-428-2513 Mail: info@al13.com URL: al13.com

NOTE:

The contractor / builder must verify all dimensions on the job and report any discrepancy to the designer before proceeding with the work. All drawings and specifications are instruments of service and the copyright property of the designer and must be returned upon request.

AL13® Batten System Details

Batten System Vertical Installation

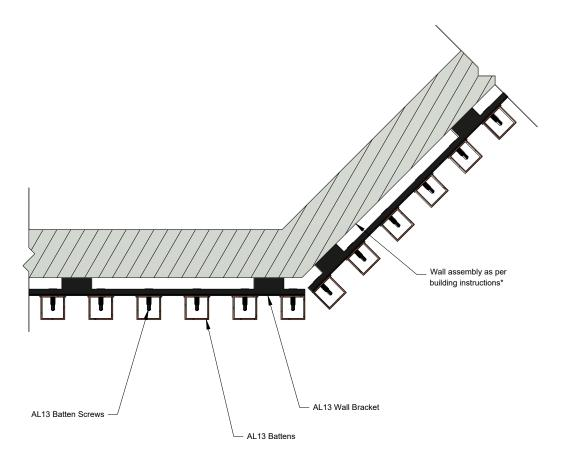
DESCRIPTION

GENERIC DETAIL HORIZONTAL SECTION

OUTSIDE CORNER

1:50
VERSION
DEC 2022

*For external wall applications, ensure the wall is adequately protected with a moisture barrier before installing the AL13 Batten System.





1278 Cliveden Avenue Delta, BC V3M 6G4 Canada

Tel: +1-604-428-2513 Mail: info@al13.com URL: al13.com

NOTE:

The contractor / builder must verify all dimensions on the job and report any discrepancy to the designer before proceeding with the work. All drawings and specifications are instruments of service and the copyright property of the designer and must be returned upon request.

> AL13® Batten System Details

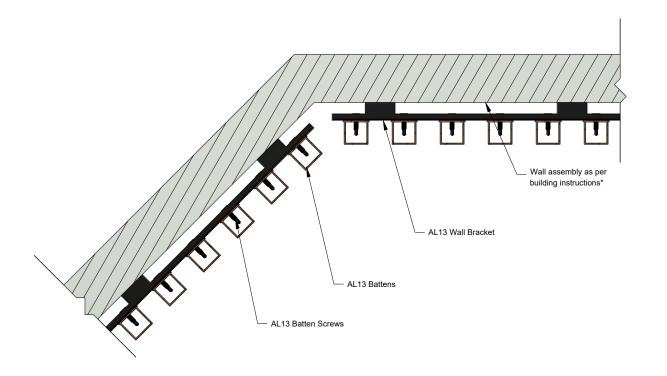
Batten System Vertical Installation

DESCRIPTION

GENERIC DETAIL HORIZONTAL SECTION

OUTSIDE CORNER <90°

1:50 DEC 2022





1278 Cliveden Avenue Delta, BC V3M 6G4 Canada

Tel: +1-604-428-2513 Mail: info@al13.com URL: al13.com

NOTE:

The contractor / builder must verify all dimensions on the job and report any discrepancy to the designer before proceeding with the work. All drawings and specifications are instruments of service and the copyright property of the designer and must be returned upon request.

AL13® Batten System Details

Batten System Vertical Installation

DESCRIPTION

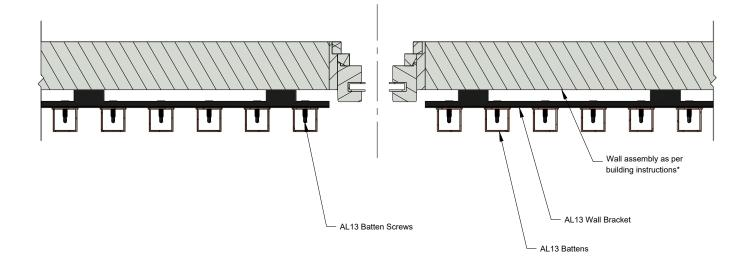
GENERIC DETAIL HORIZONTAL SECTION

INSIDE CORNER >90°

1:50

DEC 2022

- A





1278 Cliveden Avenue Delta, BC V3M 6G4 Canada

Tel: +1-604-428-2513 Mail: info@al13.com URL: al13.com

NOTE:

The contractor / builder must verify all dimensions on the job and report any discrepancy to the designer before proceeding with the work. All drawings and specifications are instruments of service and the copyright property of the designer and must be returned upon request.

AL13® Batten System Details

Batten System Vertical Installation

DESCRIPTION

GENERIC DETAIL HORIZONTAL SECTION

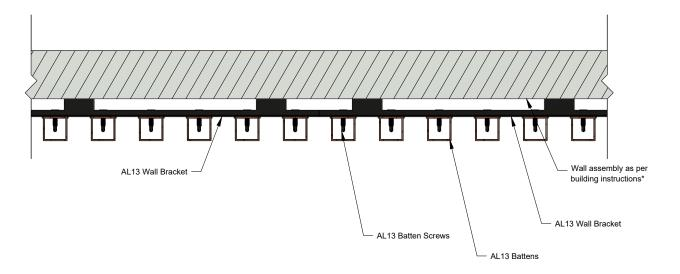
OPENINGS AND WINDOWS

1:50

DEC 2022

PAGE#

-A 06





1278 Cliveden Avenue Delta, BC V3M 6G4 Canada

Tel: +1-604-428-2513 Mail: info@al13.com URL: al13.com

NOTE:

The contractor / builder must verify all dimensions on the job and report any discrepancy to the designer before proceeding with the work. All drawings and specifications are instruments of service and the copyright property of the designer and must be returned upon request.

AL13® Batten System Details

Batten System Vertical Installation

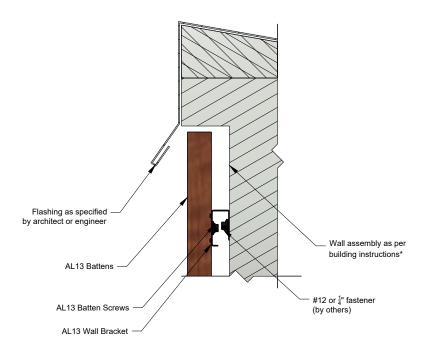
DESCRIPTION

GENERIC DETAIL HORIZONTAL SECTION

MIDDLE OF THE WALL

1:50
VERSION
DEC 2022

*For external wall applications, ensure the wall is adequately protected with a moisture barrier before installing the AL13 Batten System.





1278 Cliveden Avenue Delta, BC V3M 6G4 Canada

Tel: +1-604-428-2513 Mail: info@al13.com URL: al13.com

NOTE:

The contractor / builder must verify all dimensions on the job and report any discrepancy to the designer before proceeding with the work. All drawings and specifications are instruments of service and the copyright property of the designer and must be returned upon request.

AL13® Batten System Details

Batten System Vertical Installation

DESCRIPTION

GENERIC DETAIL VERTICAL SECTION

TOP OF THE WALL

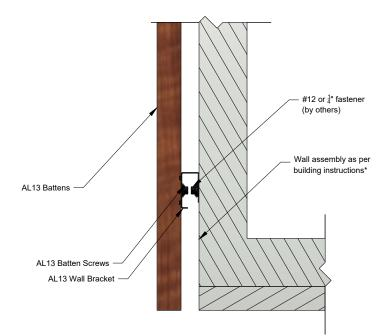
*For external wall applications, ensure the wall is adequately protected with a moisture barrier before installing the AL13 Batten System.

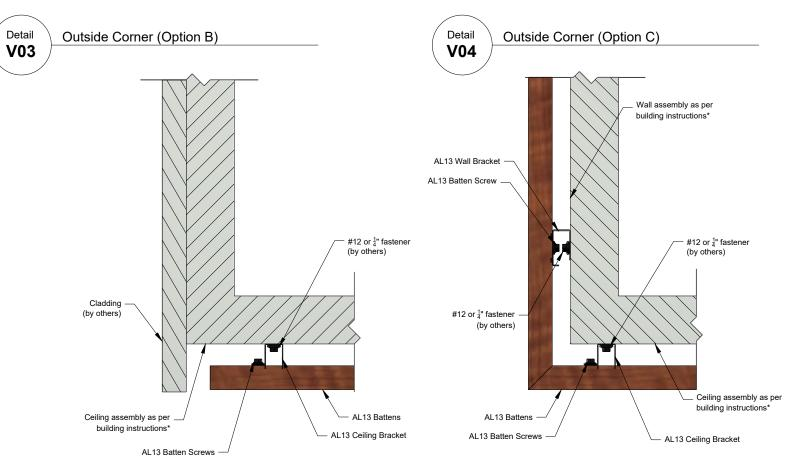
1:50

DEC 2022

- A

Outside Corner (Option A)





*For external wall applications, ensure the wall is adequately protected with a moisture barrier before installing the AL13 Batten System.



1278 Cliveden Avenue Delta, BC V3M 6G4 Canada

Tel: +1-604-428-2513 Mail: info@al13.com URL: al13.com

NOTE:

The contractor / builder must verify all dimensions on the job and report any discrepancy to the designer before proceeding with the work. All drawings and specifications are instruments of service and the copyright property of the designer and must be returned upon request.

AL13® Batten System Details

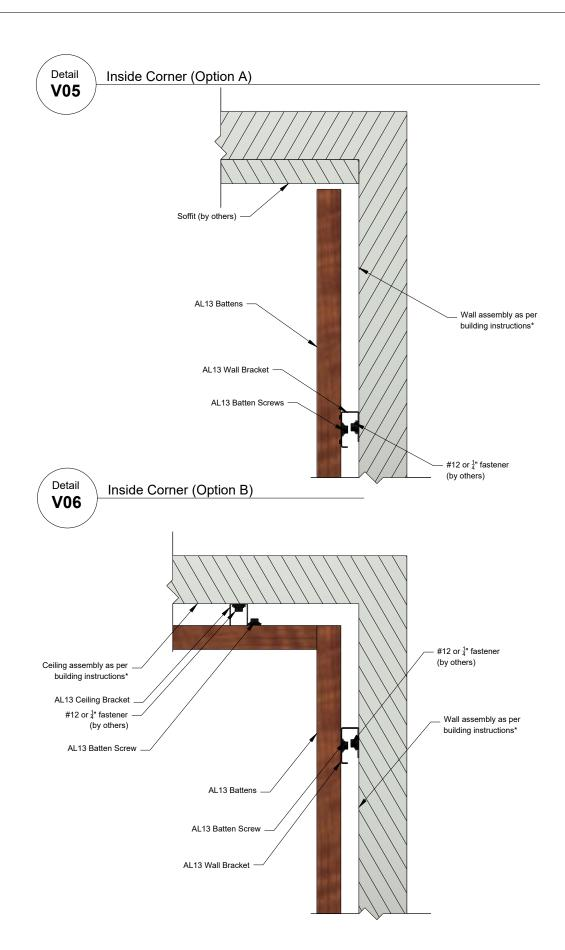
Batten System Vertical Installation

DESCRIPTION

GENERIC DETAIL VERTICAL SECTION

OUTSIDE CORNER







1278 Cliveden Avenue Delta, BC V3M 6G4 Canada

Tel: +1-604-428-2513 Mail: info@al13.com URL: al13.com

NOTE:

The contractor / builder must verify all dimensions on the job and report any discrepancy to the designer before proceeding with the work. All drawings and specifications are instruments of service and the copyright property of the designer and must be returned upon request.

AL13® Batten System Details

Batten System Vertical Installation

DESCRIPTION

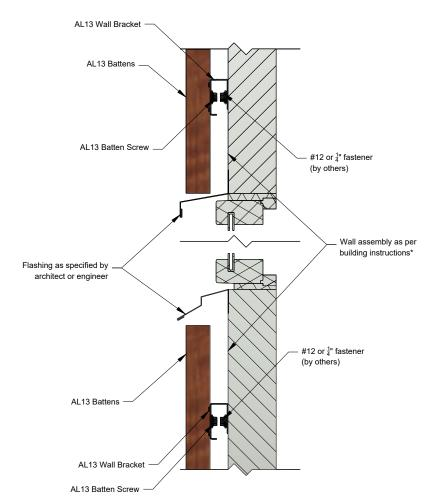
GENERIC DETAIL VERTICAL SECTION

INSIDE CORNER



DEC 2022

Windows and Openings





1278 Cliveden Avenue Delta, BC V3M 6G4 Canada

Tel: +1-604-428-2513 Mail: info@al13.com URL: al13.com

NOTE:

The contractor / builder must verify all dimensions on the job and report any discrepancy to the designer before proceeding with the work. All drawings and specifications are instruments of service and the copyright property of the designer and must be returned upon request.

AL13® Batten System Details

Batten System Vertical Installation

DESCRIPTION

GENERIC DETAIL VERTICAL SECTION

WINDOWS AND OPENINGS

1:50

DEC 2022

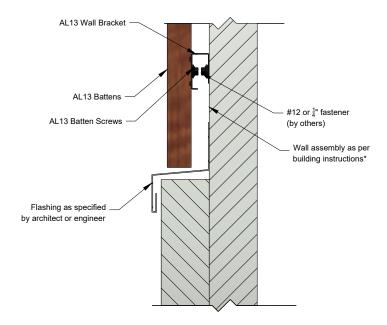
_- A

- A 1

^{*}For external wall applications, ensure the wall is adequately protected with a moisture barrier before installing the AL13 Batten System.

Middle of the Wall (Option A)

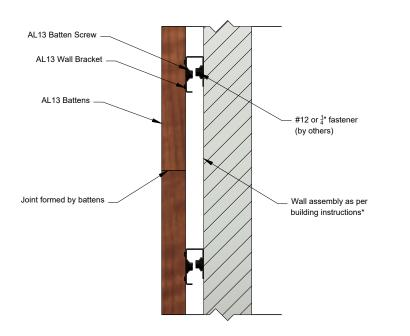
Vertical Transition



Detail V09

Middle of the Wall (Option B)

Vertical Joint



*For external wall applications, ensure the wall is adequately protected with a moisture barrier before installing the AL13 Batten System.



1278 Cliveden Avenue Delta, BC V3M 6G4 Canada

Tel: +1-604-428-2513 Mail: info@al13.com URL: al13.com

NOTE:

The contractor / builder must verify all dimensions on the job and report any discrepancy to the designer before proceeding with the work. All drawings and specifications are instruments of service and the copyright property of the designer and must be returned upon request.

> AL13® Batten System Details

Batten System Vertical Installation

DESCRIPTION

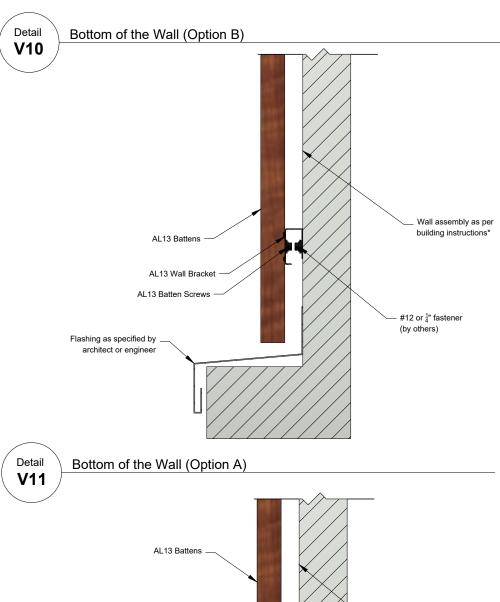
GENERIC DETAIL VERTICAL SECTION

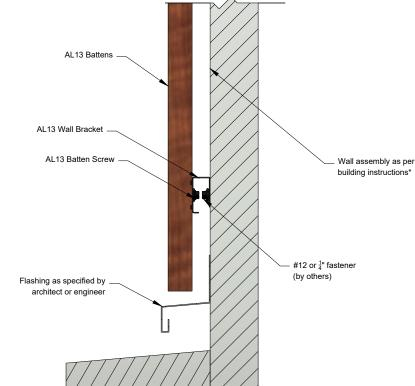
MIDDLE OF THE WALL

PAGE#

SCALE 1:50

₽₽B DEC 2022







1278 Cliveden Avenue Delta, BC V3M 6G4 Canada

Tel: +1-604-428-2513 Mail: info@al13.com URL: al13.com

NOTE:

The contractor / builder must verify all dimensions on the job and report any discrepancy to the designer before proceeding with the work. All drawings and specifications are instruments of service and the copyright property of the designer and must be returned upon request.

AL13® Batten System Details

Batten System Vertical Installation

DESCRIPTION

GENERIC DETAIL VERTICAL SECTION

BOTTOM OF THE WALL

